



FEATURES

- Optical waveform flexibility
- Low jitter
- · Low rise & fall times
- Very high extinction ratio and stability
- Proven solution

APPLICATIONS

- · Inertial confinement fusion
- Interaction of intense light with matter
- Laser plasma interaction
- Laser implosion
- Interaction of ion beam with HP laser

OPTIONS

- · Extinction ratio choice
- Pulse energy

RELATED EQUIPMENTS

ModBox-SB

The Photline ModBox-FE is a complete front end laser system designed to be used as a seed source in high energy density laser facilities. The system is available at 1030 nm, 1053 nm and 1064 nm, it allows to generate 125 ps to 10 ns, custom shapped optical pulses with high stability and high extinction ratio. The short pulse generation is based on the combination of a high performance continuous laser souce combined with a large bandwidth modulation stage based on a high extinction ratio external LiNbO₃ modulator.

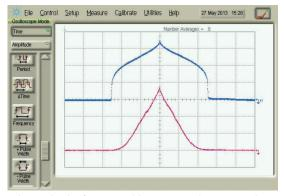
An automatic bias control circuitry (MBC) guarantees the extinction ratio stability over time and the optical pulses are carved out thanks to a high resolution Arbitrary Waveform Generator. A multi year collaboration experience with famous intense laser facilities all over the world allows Photline to propose high performance, reliable and easy to use systems perfectly suited to the various applications related with high energy optical pulse generation.

The ModBox-FE can be associated with the Spectral Broadening unit ModBox-SB in order to counter the SBS effects caused by the amplification of a narrow linewidth laser source.

Performance Highlights

	1030 nm	1053 nm	1064 nm	
Pulse contrast	35 dB / 55 dB			
Pulse waveform	Arbitrary, user adjustable			
Pulse width	125 ps to 10 ns			
Energy per pulse: PW = 1 ns & ER = 35 dB	300 pJ	lq 008	lq 008	
Energy per pulse: PW = 1 ns & ER = 55 dB	100 pJ	250 pJ	250 pJ	
RMS jitter		7 ps		

Electrical & Optical Pulse Diagrams

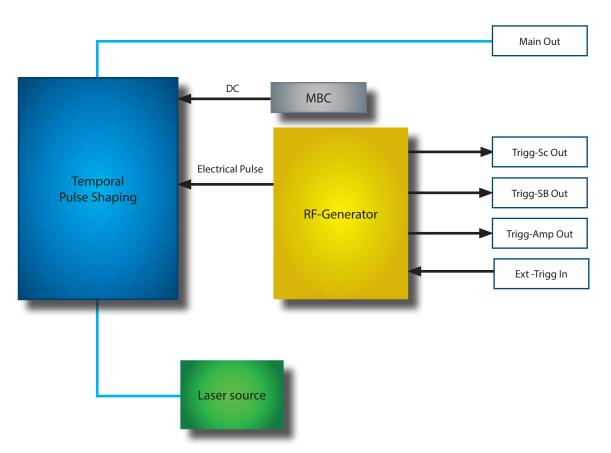


Electrical pulse from AWG (blue curve) with corresponding Optical output (pink curve)



Near-Infra Red Front-End Laser Source

Functional Block Diagram



The ModBox Pulse Shaper integrates:

- a temporal pulse shaping block based on a modulator set to ensure a very high optical pulse extinction ratio (30 dB) and flexible pulse shaping,
- an automatic Modulator Bias Control circuitry (MBC) to garantee high extinction ratio stability over time,
- a RF-Generator with an arbitrary waveform capability,
- a CW laser source.

The ModBox offers several electrical outputs and input:

- a "Trigg-Sc": for scope synchronization,
- a "Trigg-SB": for pulse synchronization with the ModBox-Spectrum-Broadening,
- a "Trigg-Amp": for optical amplifier synchronization,
- an "Ext-Trigg In": external clock input.



ModBox-FE-NIR

Near-Infra Red Front-End Laser Source

PHOTLINE MODBOX

Input Specifications

Parameter	Symbol	Condition	Min	Тур	Max	Unit
Electrical Input Specifications						
External Trigg input	-	$+5$ V on 50 Ω with positive slop	0	-	1	MHz

Electrical Output Specifications

Parameter	Symbol	Condition	Min	Тур	Max	Unit
	Trigg-Sc / Trigg-SB / Trigg-Amp outputs					
Delay range	-	-	0	-	10	S
Deleveredution		Trigg-Amp / Trigg-SB	-	1	-	ps
Delay resolution R	Trigg-Sc	-	1.25	-	ns	
Delay RMS jitter J _{RMS}	Internal trigger w/o additional delay	-	10	-	ps	
	External trigger w/o additional delay	-	-	25	ps	
Delay accuracy	-	-	-	-	150	ps
Trigger delay	-	(Insertion delay)	-	-	100	ns

Optical Output Specifications

Parameter	Symbol	Condition	Min	Тур	Max	Unit
Operating wavelength	λ	-	1030 nm, 1053 nm, 1064 nm			
Wavelength tunability	dλ	By temperature	-	-	0.7	nm
Line-width	Δλ	-		70 kHz or 1 MHz		-
Output pulse shapes	-	-		Arbitrary, us	er adjustable	
Sample rate	-	-	8	-	-	Gsample/s
Number of samples	-	Per pulse	-	800	-	-
D. L. CHI	DW.	Remotly adjustable	125 p	-	100 n	S
Pulse width	PW	Optimized value	-	10	-	ns
	ency repetition rate FRR	Adjustable by the trigger frequency	1	-	100 k	Hz
Frequency repetition rate		Optimized value	-	10	-	Hz
Rise time / Fall time	t _r /t _f	20 % - 80 %	-	35	50	ps
Pulse extinction ratio	SER	-	> 30 dB or > 55 dB		-	
Extinction ratio stability	ΔSER	Over 12 hours	-	-	1	%rms
Polarisation extinction ratio	PER	-	25	29	-	dB
RMS jitter	J _{RMS}	-	-	7	10	ps
Optical return loss	ORL	-	40	-	-	dB
Pulse energy	E	Rectangular pulse shape of 1 ns	100pJ, 250pJ, 300pJ, 800pJ		-	
Pulse energy stability	ΔΕ	Based on rectangular pulse shape	-	-	1	%rms

ModBox-FE-NIR

Near-Infra Red Front-End Laser Source

PHOTLINE MODBOX

Panels

Parameter	Condition	Min	Тур	Max	Unit
	Front Panel				
Interface	AWG, MBC	Smart interface with keypad			
Remote control connector	AWG & MBC	USB			
	Delay Generator	Ethernet			





Parameter	Condition	Min Typ Max			Unit
	Rear panel				
Optical ports	"Main Out"	FC/APC, 2 meters fiber long			
Optical fiber	-	Polarization maintaining fiber, Corning PM 98-U25A			1 98-U25A
Trigg output connectors	"Trigg SB" "Trigg Amp" "Trigg Scope"	BNC			
Trigger input connector	"Ext Trigg In"		BN	NC	

Dimensions

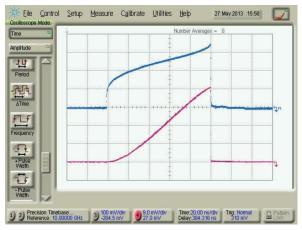
Parameter	
Size	19 inches 5U (6U max)
Weight	8 kg
Power supply	100 - 120 V / 220 - 240 V automatic switch, 50 - 60 Hz



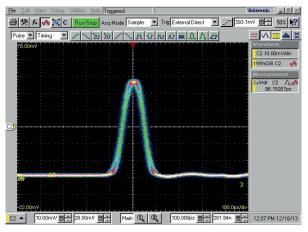
ModBox Electrical and Optical Outputs

The following equipment was used to obtain below results:

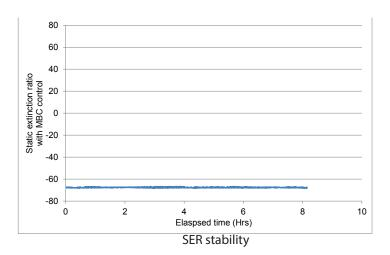
- ModBox-Pulse-Shaper with built-in AWG
- Oscilloscope Agilent 86100B
- Tektronix CSA 8000 oscilloscope

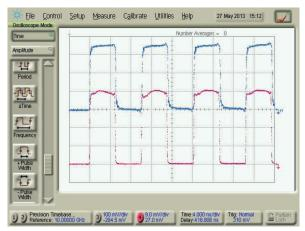


Electrical pulse from AWG (blue curve) with corresponding Optical output (pink curve)

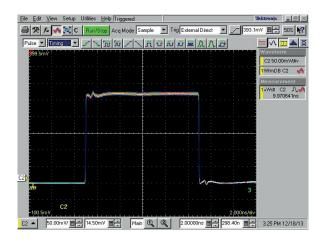


100 ps optical pulse

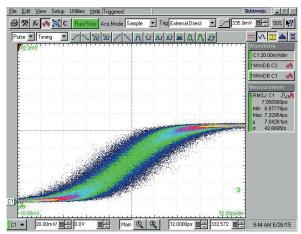




Electrical pulse from AWG (blue curve) with corresponding Optical output (pink curve)



10 ns optical square pulse



7 ps Jitter and rise time measurements



Related equipments







The Photline spectral broadening of optical signals is a solution to suppress the Stimulated Brillouin Scattering (SBS) caused in optical fibers by high fluxes of highly coherent light. The SBS degrades the signal integrity and prevents the proper transmission through the fiber. Under certain conditions, when amplification occurs for instance, the SBS can lead to the destruction of the fiber and the optical components along or forward the fiber. When the temporal coherence of the signal is destroyed, the SBS power threshold is significantly increased and thus its effects can be eliminated.

The Photline Modbox-Pulse-Shaper is an Optical Modulation Unit to generate short bespoke shaped pulses with high extinction ratio at 1030 nm, 1053 nm or 1064 nm. It allows dynamic extinction ratio from 35 dB to above 55 dB with user adjustable pulse duration, repetition rate and temporal pulse shape. One benefit of the Photline Modbox-Pulse-Shaper is to pre-compensate the pulse distorsion that occurs in the amplifiers chains that operate in (a highly) saturated regime.

Ordering information

ModBox-FE-WL-125ps-ER-EN

FE = Front-End Arbitrary Optical Pulse Genrator WL = Wavelength: 1030nm, 1053nm, 1064nm

125ps = from 125 ps pulse width ER = Extinction Ratio: 30dB, 60dB

EN = Energy per 1 ns pulse: 100pJ, 250pJ, 300pJ, 800pJ

About us

iXBlue Photonics includes iXBlue iXFiber brand that produces specialty optical fibers and Bragg gratings based fiber optics components and iXBlue Photline brand that provides optical modulation solutions based on the company lithium niobate (LiNbO₃) modulators and RF electronic modules.

iXBlue Photonics serves a wide range of industries: sensing and instruments, defense, telecommunications, space and fiber lasers as well as research laboratories all over the world.

3, rue Sophie Germain 25 000 Besançon - FRANCE

Tel.: +33 (0) 381 853 180 - Fax: +33 (0) 381 811 557

Ixblue reserves the right to change, at any time and without notice, the specifications, design, function or form of its products described herein. All statements, specification, technical information related to the products herein are given in good faith and based upon information believed to be reliable and accurate at the moment of printing. However the accuracy and completeness thereof is not guaranteed. No liability is assumed for any inaccuracies and as a result of use of the products. The user must validate all parameters for each application before use and he assumes all risks in connection with the use of the products